

NTS_{Series}/NTF_{Series}



(General product)

Temperature cycle: 1000 cycles

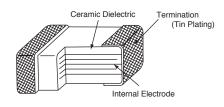
◆FEATURES

- 1. Large capacitance by small size.
- 2. X7R and X7S temperature characteristics.
- 3. High permissible ripple current capability.
- 4. NTF: Temperature cycle: 1000 cycles.

APPLICATIONS

- 1. Smoothing circuit of DC-DC converters.
- 2. On-board power supplies.
- 3. Voltage regulators for computers.
- 3. Noise suppressor for various kinds of equipments.
- 4. High reliability equipments.

◆CONSTRUCTION



◆RATINGS

Category Temperature Range	-55 to +125℃
2. Rated Voltage Range	25, 35, 50, 100, 250, 500Vdc
3. Rated Capacitance Range	0.010 to 47μF
4. Rated Capacitance Tolerance	M (±20%), K (±10%)
5. Temperature Characteristics	X7R
6. Rated Ripple Current	See No.5 on the following table

SPECIFICATIONS

No.	Items	Specification	Test Condition			n	
1	Withstand Voltage	No abnormality.	Rated voltage Less than 250V More than 250V Less than 500V		Withstand voltage 250% of rated voltage 100V + 150% of rated voltage		
			More than 500V Shall be applied for 5 second		130% of rated voltage		
2	Insulation Resistance	100/C _R (MΩ) or 4000(MΩ) whichever is less.	Rated voltage shall be applied for 60±5 seconds at temperature 25±2°C.				
3	Rated Capacitance	Within specified tolerance.	Cr≦10μF Cr>10μF		CR>10μF		
			Temperature	e 25±2°C		2°C	
4	Dissipation Factor	X7R temperature characteristics of 5.0% or less	Frequency 1±0.1kHz		120±12Hz		
	X7S temperature characteristics of 7.5% or less		Voltage 1±0.2Vrm		ns 0.5±0.2Vrms		
5	Rated Ripple Current	See STANDARD RATINGS	10kHz~1MHz (sine curve) Ripple voltage Vp shall be less than the rated voltage.				

As customer requirement, Chemi-Con has submits the test results according to AEC-Q200 for Multilayer ceramic capacitors. Please contact us for more information.





NTS_{Series} / NTF_{Series}

♦SPECIFICATIONS

No.	Items	Specification	Test Condition			
6	Adhesion	No visible damage.	Substrate 5N (0.51kgf) for 10±1 seconds Capacitor			
7	Bend strength of the face plating	Appearance : No visible damage. ΔC/C : ±15%	The substrate shall be bend at a rate of 1mm/s for 5 seconds. Press Press bar Capacitor Substrate Bending capability			
			*Bending capability NTS: 1mm NTF: 1mm or 2mm			
8	Solderability	Min. 75% of surface of the termination shall be covered with new solder	Solder Pb Free Solder Temperature 245±5℃ Dipping Time 2±0.5sec.			
9	Resistance to Soldering Heat	Appearance : No visible damage. $\Delta \text{C/C}: \pm 15\%$ D.F. : To meet the initial specification. I.R. : To meet the initial specification.	Preheating Condition : Step Temperature Time 1 100±10°C 2min. 2 200±10°C 2min. Solder Temperature : 260±5°C Dipping Time : 2±0.5 seconds			
10	Temperature Cycle	Appearance : No visible damage. Δ C/C : \pm 15% D.F. : To meet the initial specification. I.R. : To meet the initial specification.	Step Temperature (°C) (min.) 1 Min. Category temperature ±3 30±3 2 Room temperature 3 max. 3 Max. Category temperature ±3 30±3 4 Room temperature 3 max. For above temperature cycle. NTS: For 5 cycles NTF: For 1000 cycles			
11	Humidity Load Life	Appearance: No abnormality. $\Delta C/C: \pm 15\%$ I.R.: $25/C_R(M\Omega)$ or $1000(M\Omega)$ whichever is less. Dissipation Factor X7R temperature characteristics D.F: 10% or less X7S temperature characteristics D.F: 15% or less	Temperature : 40±2°C Humidity : 90 to 95%RH Voltage : Rated voltage Time : 500±24/0 hours			
12	Endurance	Appearance: No abnormality. $\Delta \text{C/C}: \pm 15\%$ I.R.: $50/\text{Cr}(\text{M}\Omega)$ or $1000(\text{M}\Omega)$ whichever is less. Dissipation Factor X7R temperature characteristics D.F: 10% or less X7S temperature characteristics D.F: 15% or less	Temperature : 125±3°C Voltage : Rated voltage Time : 1000± ⁴⁸ ₀ hours			

*CR : Rated Capacitance(µF)



NTS Series

♦STANDARD RATINGS

Rated voltage	Rated Capacitance	Electrostatic Capacitance Temperature Characteristics	Case Code	Dimensions(mm)				Maximum ripple current	Part Number	Taping
(Vdc)	(µF)		inch / mm	L	w	T max.	а	(Arms)	Part Number	Quantity per reel (pcs. / reel)
	1.0	X7R	1206 / 3216	3.2±0.2	1.6±0.2	1.8	0.5±0.3	0.3	KTS250B105□31N0T00	3,000
	1.5	X7R	1206 / 3216	3.2±0.2	1.6±0.2	1.8	0.5±0.3	0.3	KTS250B155□31N0T00	3,000
	2.2	X7R	1206 / 3216	3.2±0.2	1.6±0.2	1.8	0.5±0.3	0.3	KTS250B225 □ 31N0T00	3,000
	3.3	X7S	1206 / 3216	3.2±0.2	1.6±0.2	1.8	0.5±0.3	0.3	KTS250S335□31N0T00	2,000
	3.3	X7R	1210 / 3225	3.2±0.4	2.5±0.3	2.6	0.6±0.3	0.5	KTS250B335□32N0T00	1,600
	6.8	X7R X7R	1210 / 3225 1210 / 3225	3.2±0.4 3.2±0.4	2.5±0.3 2.5±0.3	2.6 2.6	0.6±0.3 0.6±0.3	0.5 0.5	KTS250B475□32N0T00 KTS250B685□32N0T00	1,600 1,600
25	10	X7S	1210 / 3225	3.2±0.4 3.2±0.4	2.5±0.3 2.5±0.3	2.6	0.6±0.3	0.5	KTS250B065□32N0T00	1,600
	10	X7R	1812 / 4532	4.5±0.4	3.2±0.4	2.8	0.6±0.3	1.0	KTS250B106□43N0T00	800
	15	X7R	1812 / 4532	4.5±0.4	3.2±0.4	2.8	0.6±0.3	1.0	KTS250B156□43N0T00	800
	22	X7S	1812 / 4532	4.5±0.4	3.2±0.4	2.8	0.6±0.3	1.0	KTS250S226□43N0T00	800
	22	X7R	2220 / 5750	5.7±0.4	5.0±0.4	2.8	0.8±0.5	2.0	KTS250B226□55N0T00	800
	33	X7R	2220 / 5750	5.7±0.4	5.0±0.4	3.0	0.8±0.5	2.0	KTS250B336□55N0T00	800
	47	X7R	3025 / 7563	7.5±0.5	6.3±0.5	4.0	1.0±0.5	3.0	KTS250B476□76N0T00	300
	1.0	X7R	1206 / 3216	3.2±0.2	1.6±0.2	1.8	0.5±0.3	0.3	KTS350B105□31N0T00	3,000
	1.5	X7R X7R	1206 / 3216	3.2±0.2	1.6±0.2	1.8	0.5±0.3	0.3	KTS350B155□31N0T00	3,000
	3.3	X7R X7R	1206 / 3216 1210 / 3225	3.2±0.2 3.2±0.4	1.6±0.2 2.5±0.3	1.8 2.6	0.5±0.3 0.6±0.3	0.3 0.5	KTS350B225□31N0T00 KTS350B335□32N0T00	3,000 1,600
	4.7	X7R X7R	1210 / 3225	3.2±0.4 3.2±0.4	2.5±0.3 2.5±0.3	2.6	0.6±0.3	0.5	KTS350B335□32N0T00	1,600
35	6.8	X7TT	1812 / 4532	4.5±0.4	3.2±0.4	2.8	0.6±0.3	1.0	KTS350B685 □ 43N0T00	800
	10	X7R	1812 / 4532	4.5±0.4	3.2±0.4	2.8	0.6±0.3	1.0	KTS350B106□43N0T00	800
	15	X7R	2220 / 5750	5.7±0.4	5.0±0.4	2.8	0.8±0.5	2.0	KTS350B156□55N0T00	800
	22	X7R	2220 / 5750	5.7±0.4	5.0±0.4	2.8	0.8±0.5	2.0	KTS350B226□55N0T00	800
	33	X7R	3025 / 7563	7.5±0.5	6.3±0.5	4.0	1.0±0.5	3.0	KTS350B336 □ 76N0T00	300
	47	X7R	3025 / 7563	7.5±0.5	6.3±0.5	4.0	1.0±0.5	3.0	KTS350B476□76N0T00	300
	0.33	X7R	1206 / 3216	3.2±0.2	1.6±0.2	1.8	0.5±0.3	0.3	KTS500B334□31N0T00	3,000
	0.47	X7R	1206 / 3216	3.2±0.2	1.6±0.2	1.8	0.5±0.3	0.3	KTS500B474□31N0T00	3,000
	0.68	X7R X7R	1206 / 3216 1206 / 3216	3.2±0.2	1.6±0.2	1.8	0.5±0.3	0.3	KTS500B684 31N0T00	3,000
	1.0	X7R X7R	1206 / 3216 1206 / 3216	3.2±0.2 3.2±0.2	1.6±0.2 1.6±0.2	1.8	0.5±0.3 0.5±0.3	0.3	KTS500B105□31N0T00 KTS500B155□31N0T00	3,000 2,000
	2.2	X7R X7R	1206 / 3216	3.2±0.2 3.2±0.2	1.6±0.2	1.8	0.5±0.3	0.3	KTS500B195□31N0T00	2,000
	1.5	X7R	1210 / 3225	3.2±0.4	2.5±0.3	2.6	0.6±0.3	0.5	KTS500B155 □ 32N0T00	1,600
	2.2	X7R	1210 / 3225	3.2±0.4	2.5±0.3	2.6	0.6±0.3	0.5	KTS500B225□32N0T00	1,600
50	3.3	X7R	1210 / 3225	3.2±0.4	2.5±0.3	2.6	0.6±0.3	0.5	KTS500B335□32N0T00	1,600
	4.7	X7R	1210 / 3225	3.2±0.4	2.5±0.3	2.6	0.6±0.3	0.5	KTS500B475□32N0T00	1,600
	4.7	X7R	1812 / 4532	4.5±0.4	3.2±0.4	2.8	0.6±0.3	1.0	KTS500B475□43N0T00	800
	6.8	X7R	1812 / 4532	4.5±0.4	3.2±0.4	2.8	0.6±0.3	1.0	KTS500B685□43N0T00	800
	10	X7R	1812 / 4532	4.5±0.4	3.2±0.4	2.8	0.6±0.3	1.0	KTS500B106□43N0T00	800
	10	X7R	2220 / 5750	5.7±0.4	5.0±0.4	2.8	0.8±0.5	2.0	KTS500B106□55N0T00	800
	15 22	X7R X7R	2220 / 5750 3025 / 7563	5.7±0.4 7.5±0.5	5.0±0.4 6.3±0.5	2.8 4.0	0.8±0.5 1.0±0.5	2.0 3.0	KTS500B156□55N0T00 KTS500B226□76N0T00	800 300
	0.1	X7R X7R	1206 / 3216	7.5±0.5 3.2±0.2	1.6±0.2	1.8	0.5±0.3	0.3	KTS101B104 31N0T00	3,000
	0.15	X7TT	1206 / 3216	3.2±0.2	1.6±0.2	1.8	0.5±0.3	0.3	KTS101B154□31N0T00	3,000
	0.22	X7R	1206 / 3216	3.2±0.2	1.6±0.2	1.8	0.5±0.3	0.3	KTS101B224□31N0T00	3,000
	0.33	X7R	1206 / 3216	3.2±0.2	1.6±0.2	1.8	0.5±0.3	0.3	KTS101B334□31N0T00	3,000
	0.47	X7R	1206 / 3216	3.2±0.2	1.6±0.2	1.8	0.5±0.3	0.3	KTS101B474□31N0T00	3,000
	0.68	X7R	1206 / 3216	3.2±0.2	1.6±0.2	1.8	0.5±0.3	0.3	KTS101B684□31N0T00	3,000
	1.0	X7R	1206 / 3216	3.2±0.2	1.6±0.2	1.8	0.5±0.3	0.3	KTS101B105□31N0T00	2,000
	1.5	X7R	1206 / 3216	3.2±0.2	1.6±0.2	1.8	0.5±0.3	0.3	KTS101B155□31N0T00	2,000
	2.2	X7R	1206 / 3216	3.2±0.2	1.6±0.2	1.8	0.5±0.3	0.3	KTS101B225 □ 31N0T00	2,000
	1.0	X7R	1210 / 3225	3.2±0.4	2.5±0.3	2.6	0.6±0.3	0.5	KTS101B105□32N0T00	1,600
	1.5	X7R X7R	1210 / 3225 1210 / 3225	3.2±0.4 3.2±0.4	2.5±0.3 2.5±0.3	2.6 2.6	0.6±0.3	0.5 0.5	KTS101B155□32N0T00 KTS101B225□32N0T00	1,600 1,600
100	3.3	X7R X7R	1210 / 3225	3.2±0.4 3.2±0.4	2.5±0.3 2.5±0.3	2.6	0.6±0.3 0.6±0.3	0.5	KTS101B225□32N0T00	1,600
	4.7	X7TT	1210 / 3225	3.2±0.4	2.5±0.3	2.6	0.6±0.3	0.5	KTS101B475□32N0T00	1,600
	1.5	X7R	1812 / 4532	4.5±0.4	3.2±0.4	2.8	0.6±0.3	1.0	KTS101B155□43N0T00	800
	2.2	X7R	1812 / 4532	4.5±0.4	3.2±0.4	2.8	0.6±0.3	1.0	KTS101B225□43N0T00	800
	3.3	X7R	1812 / 4532	4.5±0.4	3.2±0.5	2.8	0.6±0.3	1.0	KTS101B335□43J0T00	800
	4.7	X7R	1812 / 4532	4.5±0.4	3.2±0.5	3.2	0.6±0.3	1.0	KTS101B475□43E0T00	800
	6.8	X7R	1812 / 4532	4.5±0.4	3.2±0.4	2.8	0.6±0.3	1.0	KTS101B685□43N0T00	800
	3.3	X7R	2220 / 5750	5.7±0.4	5.0±0.4	2.8	0.8±0.5	2.0	KTS101B335□55N0T00	800
	4.7	X7R	2220 / 5750	5.7±0.4	5.0±0.4	2.8	0.8±0.5	2.0	KTS101B475□55N0T00	800
	6.8	X7R	2220 / 5750	5.7±0.4	5.0±0.4	3.2	0.8±0.5	2.0	KTS101B685□55F0T00	800
	10	X7R	2220 / 5750	5.7±0.4	5.0±0.4	2.8	0.8±0.5	2.0 3.0	KTS101B106□55N0T00	800



NTS Series

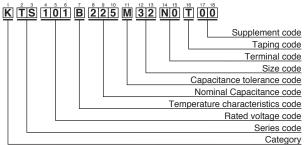
STANDARD RATINGS

Rated	Rated Capacitance (µF)	Electrostatic Capacitance Temperature Characteristics	Case Code	Dimensions(mm)				Maximum ripple	5	Taping
voltage (Vdc)			inch / mm	L	W	T max.	а	current (Arms)	Part Number	Quantity per reel (pcs. / reel)
	0.01	X7R	1206 / 3216	3.2±0.2	1.6±0.2	1.8	0.5±0.3	0.3	KTS251B103□31N0T00	3,000
	0.022	X7R	1206 / 3216	3.2±0.2	1.6±0.2	1.8	0.5±0.3	0.3	KTS251B223□31N0T00	3,000
	0.033	X7R	1206 / 3216	3.2±0.2	1.6±0.2	1.8	0.5±0.3	0.3	KTS251B333 □31N0T00	3,000
	0.047	X7R	1206 / 3216	3.2±0.2	1.6±0.2	1.8	0.5±0.3	0.3	KTS251B473□31N0T00	3,000
	0.068	X7R	1206 / 3216	3.2±0.2	1.6±0.2	1.8	0.5±0.3	0.3	KTS251B683□31N0T00	3,000
	0.1	X7R	1206 / 3216	3.2±0.2	1.6±0.2	1.8	0.5±0.3	0.3	KTS251B104□31N0T00	3,000
	0.15	X7R	1210 / 3225	3.2±0.4	2.5±0.3	2.6	0.6±0.3	0.5	KTS251B154□32N0T00	1,600
250	0.22	X7R	1210 / 3225	3.2±0.4	2.5±0.3	2.6	0.6±0.3	0.5	KTS251B224□32N0T00	1,600
	0.33	X7R	1210 / 3225	3.2±0.4	2.5±0.3	2.6	0.6±0.3	0.5	KTS251B334□32N0T00	1,600
	0.47	X7R	1812 / 4532	4.5±0.4	3.2±0.4	2.8	0.6±0.3	1.0	KTS251B474□43N0T00	800
	0.68	X7R	1812 / 4532	4.5±0.4	3.2±0.4	2.8	0.6±0.3	1.0	KTS251B684□43N0T00	800
	1.0	X7R	2220 / 5750	5.7±0.4	5.0±0.4	2.8	0.8±0.5	2.0	KTS251B105□55N0T00	800
	1.5	X7R	2220 / 5750	5.7±0.4	5.0±0.4	2.8	0.8±0.5	2.0	KTS251B155□55N0T00	800
	1.5	X7R	3025 / 7563	7.5±0.5	6.3±0.5	3.5	1.0±0.5	3.0	KTS251B155□76N0T00	300
	2.2	X7R	3025 / 7563	7.5±0.5	6.3±0.5	5.0	1.0±0.5	3.0	KTS251B225□76N0T00	300
	0.47	X7R	2220 / 5750	5.7±0.4	5.0±0.4	2.7	0.8±0.5	1.5	KTS501B474□55N0T00	800
	0.56	X7R	2220 / 5750	5.7±0.4	5.0±0.4	3.0	0.8±0.5	1.5	KTS501B564□55N0T00	800
500	0.68	X7R	3025 / 7563	7.5±0.5	6.3±0.5	2.5	1.0±0.5	2.0	KTS501B684□76N0T00	500
	1.0	X7R	3025 / 7563	7.5±0.5	6.3±0.5	3.2	1.0±0.5	2.0	KTS501B105□76N0T00	300
	1.2	X7R	3025 / 7563	7.5±0.5	6.3±0.5	3.5	1.0±0.5	2.0	KTS501B125□76N0T00	300

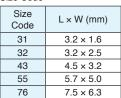
※ The square (□) in part numbers is replaced by a capacitance tolerance code: 'K' when ±10%, or 'M' when ±20%

X Please consult with us when you consider the rating other than a standard table.

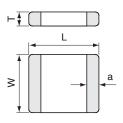








◆DIMENSIONS



Please refer to "Part Numbering System" of the beginning of a catalog for the details.



- Always read "Notes on Use" before using the product in order to enable you to use the product correctly and prevent any faults and accidents from occurring.
- Request the Product Specification on the product of NIPPON CHEMI-CON CORPORATION to refer to it as well as this brochure prior to the order of the products. Some specific notes on use of the ordered product may be described in the specifications.
- The products listed in this catalog are designed and manufactured for general electronics equipment use and are not intended for use in applications that can adversely affect human life; where the malfunction of equipment may cause damage to life or property. In addition, our products are not intended to be used in specific applications that may cause a major social impact. Please consult with us in advance of usage of our products in the following listed applications. ① Aerospace equipment ② Power generation equipment such as thermal power, nuclear power etc. ③ Medical equipment ④ Transport equipment (automobiles, trains, ships, etc.) ⑤ Transportation control equipment ⑥ Disaster prevention / crime prevention equipment ⑦ Highly publicized information processing equipment ⑧ Submarine equipment ⑨ Other applications that are not considered general-purpose applications.
- The circuits described as examples in this catalog and the "delivery specifications" are featured in order to show the operations and usage of our products, however, this fact does not guarantee that the circuits are available to function in your equipment systems. We are not in any case responsible for any failures or damage caused by the use of information contained herein. You should examine our products, of which the characteristics are described in the "delivery specifications" and other documents, and determine whether or not our products suit your requirements according to the specifications of your equipment systems. Therefore, you bear final responsibility regarding the use of our products.
 - Please make sure that you take appropriate safety measures such as use of redundant design and malfunction prevention measures in order to prevent fatal accidents and/or fires in the event any of our products malfunction.
- We strongly recommend our customers to purchase Nippon Chemi-Con products only through our official sales channels. We assume no responsibility for any defects or damages caused by using products purchased from outside our official sales channel or of counterfeit goods. In addition, we will ask the customer to pay the investigation cost for products purchased outside our official sales channel.
- We reserve the right to discontinue production and delivery of products. We do not guarantee that all the products included in this catalog will be available in the future.

 The aforementioned does not apply in the case of individual agreements deviating from the foregoing for customer-specific products
- We continually strive to improve the quality and reliability of our products, but in any case that our product does not meet our published specifications, please stop using it promptly and contact us immediately. As for compensation for non-conforming goods delivered by Chemi-Con, we will limit it only to goods found in non-compliance of our published specifications. This may be accomplished by a no cost replacement of non-conforming individual products, a credit of the piece price paid per each individual non-conforming product, or in other ways deemed necessary.

 In addition, we have an established system with enhanced traceability, therefore we will limit the applicable lot items for any potential compensation.

Precautions and Guidelines • Recommended Soldering Conditions
Part Numbering System
List of Standardization and Obsoleted Products
TAPING SPECIFICATION
Characteristics Data
Minimum Packaging Quantity