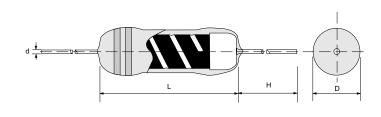


Quality • Reliability _____

HVR High Voltage Resistor



Features

- IEC60065 & UL1676 Compliant
- Special conductive film withstands high voltage
- Maximum working voltage far over that of generalpurpose resistors
- Suitable for applications such as TV's, high voltage power supply, and high voltage detection.
- Products meet RoHS requirements and do not contain substances of very high concern identified by European Chemicals Agency

DIMENSIONS

Туре	Body Length (L, mm)	Body Diameter (D, mm)	Lead Wire Length (H, mm)	Lead Wire Diameter (d, mm)	Net Weight Per 1000Pcs
HVR25	6.50 ± 1.0	2.6 ± 0.3	26 ± 3.0	0.55 ± 0.03	300 Grams
HVR50	9.00 ± 1.0	3.2 ± 0.2	28 ± 3.0	0.60 ± 0.03	340 Grams
HVR100	15.5 ± 1.0	5.5 ± 0.5	30 ± 3.0	0.80 ± 0.03	1200 Grams
HVR200	19.0 ± 1.0	6.0 ± 0.5	30 ± 3.0	0.80 ± 0.03	1620 Grams
HVR300	24.0 ± 1.0	8.0 ± 0.5	30 ± 3.0	0.80 ± 0.03	3100 Grams

GENERAL SPECIFICATIONS

Туре	Power Rating (at 70°C)	Maximum Working Voltage	Maximum Overload Voltage	Minimum Resistance	Maximum Resistance	Resistance Tolerance	Available Resistance Values
HVR25	1/4W	1.6KV DC 1150V RMS	3KV DC 2KV RMS	91ΚΩ	24ΜΩ	± 5%	E-24
TIVILZO						± 1%	E-96
	1/2W	3.5KV DC 2.5KV RMS	7KV DC 5KV RMS	100ΚΩ	33MΩ	± 5%	E-24
HVR50						± 1%	E-96
HVR100	1W	10KV DC 7KV RMS	20KV DC 14KV RMS	100ΚΩ	68MΩ	± 5%	E-24
						± 1%	E-96
HVR200	2W	2W 11KV DC 8KV RMS	20KV DC 15KV RMS	100ΚΩ	100MΩ	± 5%	E-24
						± 1%	E-96
HVR300	3W	N 12KV DC 8.5KV RMS	20KV DC 15KV RMS	100KΩ	100MΩ	± 5%	E-24
						± 1%	E-96

Other sizes and values available on request.

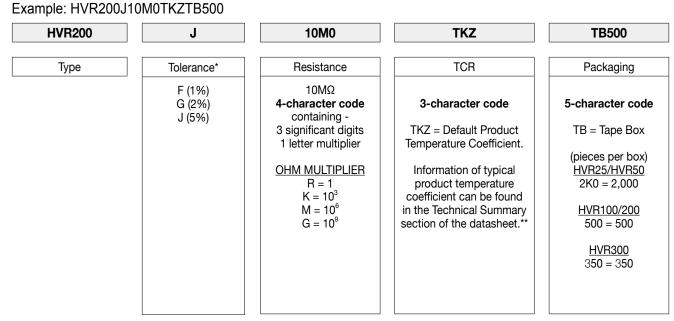


Quality • Reliability

HVR **High Voltage Resistor**

PART NUMBER

Cost-Down via Innovation



* Listed values may not be applicable across the product series/all resistance values. Please check with us before placing order.

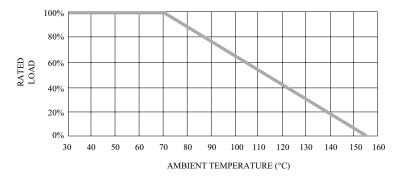
** For the availabilities of non-default temperature coefficient, please check with us. Reference for TCR letter codes can be found in section (4) of Part Number Construction in the Appendices.

TECHNICAL SUMMARY

Characteristics	Limits
	HVR25: 500
Dielectric Withstonding Veltage VAC or DC	HVR50, HVR100: 700
Dielectric Withstanding Voltage, VAC or DC	HVR200: 800
	HVR300: 1000
Temperature Coefficient, PPM / °C*	±200 ~ ±4750
Operating Temperature Range, °C	-55 ~ +155
Insulation Resistance, MΩ	>104

* Not applicable to all resistance values. Please check with us regarding the PPM of specific resistance value(s).

POWER DERATING CURVE





Quality • Reliability ______ Cost-Down via Innovation

HVR High Voltage Resistor

PERFORMANCE SPECIFICATIONS

Characteristics	Test Conditions	Limits	
Short Time Over Load	IEC 60115-1 4.13 5 seconds 2.5x rated voltage (not over max. overload voltage)	±1%	
Load Life In Humidity	IEC 60115-1 4.24 56 days rated load (not over max. working voltage) at (40±2)°C and (93±3)% relative humidity	±5%	
Load Life	IEC 60115-1 4.25.1 Rated load (not over max. working voltage) 1,000 hours with 1.5 hours ON, 0.5 hours OFF, at (70±2)°C	±5%	
Resistance To Soldering Heat	IEC 60115-1 4.18.2 Leads immersed till 3mm from the body in (260 \pm 5)°C solder for 10 \pm 1 seconds	±1%	
Solderability	IEC 60115-1 4.17.2 Solder area covered after $(235\pm3)^{\circ}C/(2\pm0.2)$ seconds with flux applied	95% min.cover	age
Vibration	IEC 60115-1 4.22 Six hours in each parallel and axial direction with a simple harmonic motion having an amplitude of 0.75mm and 10 to 500 Hz.	±0.5%	
Thermal Endurance	IEC 60115-1 4.25.3 1000 hours at 155°C without load	±5%	
Thermal Shock	IEC 60115-1 4.19 -55°C 30 minutes, +155°C 30minutes, 5 cycles	±1%	
	Proprietary test specification FRC-TR-010113 = $\sqrt{(100 \times P \times R)}$ DC	HVR25: 10KV	
	P is power rating, R is resistance value, surge voltage is not more than listed at right.	HVR50: 30KV	
Surge Test	Surge duration = 1.2/50µs	HVR100: 40KV	±5%
	Period = 12 sec Number of surges = 5000	HVR200: 40KV	
		HVR300: 40KV	